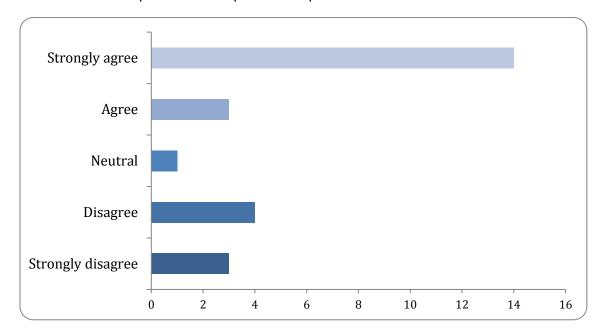
Council tax support scheme consultation 2023-24

1: Under the current scheme a person can receive 100% council tax support and does not have to make any contribution towards their council tax payments. Do you think that people should continue to receive 100% help towards their council tax?

Question 1

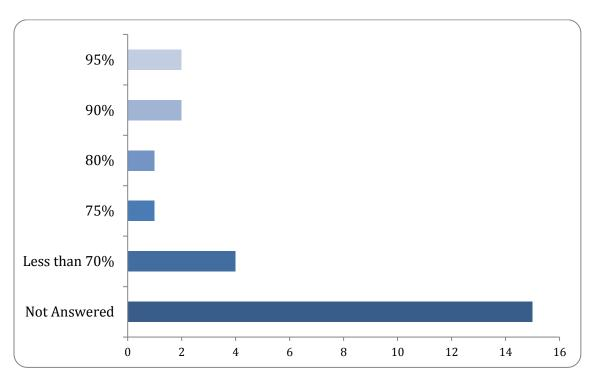
There were 25 responses to this part of the question.



Option	Total	Percent
Strongly agree	14	56.00%
Agree	3	12.00%
Neutral	1	4.00%
Disagree	4	16.00%
Strongly disagree	3	12.00%
Not Answered	0	0.00%

2: If you disagree or strongly disagree at question 1, what do you think the maximum amount of help should be?

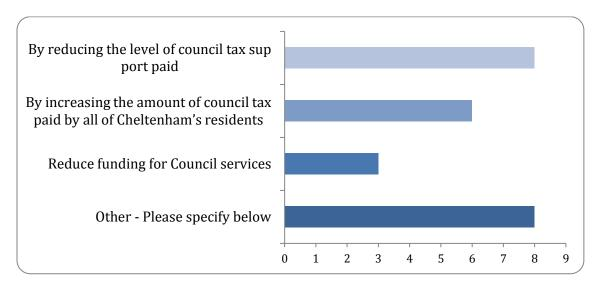
Question 2



Option	Total	Percent
95%	2	8.00%
90%	2	8.00%
80%	1	4.00%
75%	1	4.00%
70%	0	0.00%
Less than 70%	4	16.00%
Not Answered	15	60.00%

3: How do you think the Council should continue to fund its council tax support scheme from April 2023?

Question 3



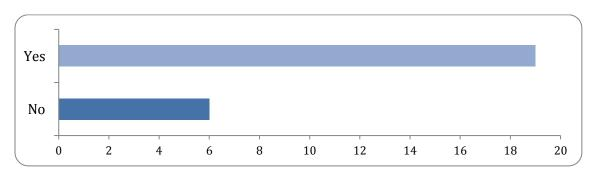
Option	Total	Percent
By reducing the level of council tax support paid	8	32.00%
By increasing the amount of council tax paid by all of Cheltenham's residents	6	24.00%
Reduce funding for Council services	3	12.00%
Other - Please specify below	8	32.00%
Not Answered	0	0.00%

Other

There were 8 responses to this part of the question.

4: Are you a resident of the Cheltenham Borough area?

Question 4

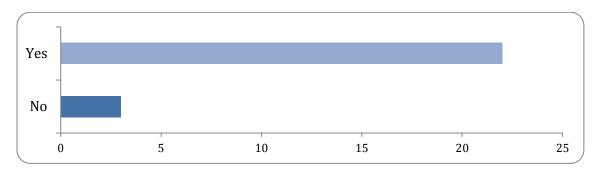


Option	Total	Percent
Yes	19	76.00%
No	6	24.00%
Not Answered	0	0.00%

5: Are you registered for council tax?

Question 5

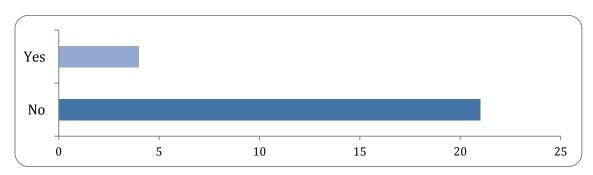
There were 25 responses to this part of the question.



Option	Total	Percent
Yes	22	88.00%
No	3	12.00%
Not Answered	0	0.00%

6: Do you currently receive council tax support?

Question 6

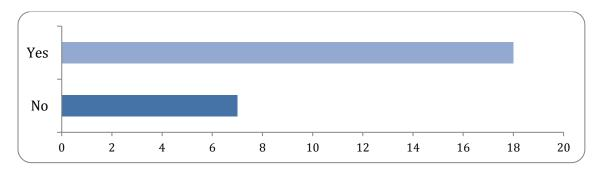


Option	Total	Percent
Yes	4	16.00%
No	21	84.00%
Not Answered	0	0.00%

7: Are you in employment?

Question 7

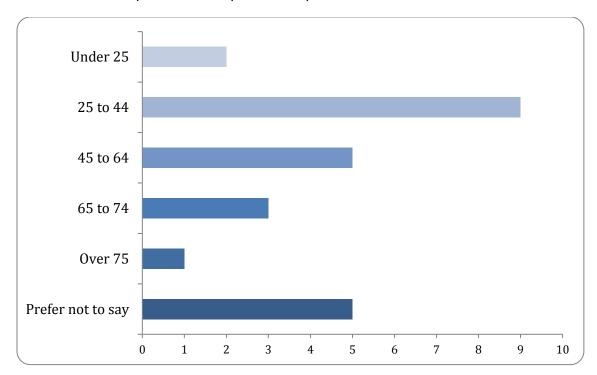
There were 25 responses to this part of the question.



Option	Total	Percent
Yes	18	72.00%
No	7	28.00%
Not Answered	0	0.00%

8: What is your age group?

Question 7

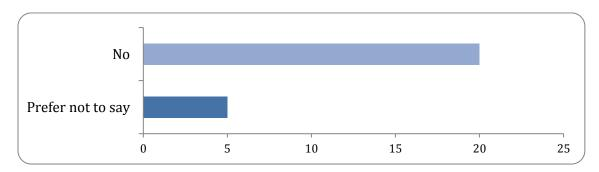


Option	Total	Percent
Under 25	2	8.00%

25 to 44	9	36.00%
45 to 64	5	20.00%
65 to 74	3	12.00%
Over 75	1	4.00%
Prefer not to say	5	20.00%
Not Answered	0	0.00%

9: Do you have a disability?

Question 10



Option	Total	Percent
Yes	0	0.00%
No	20	80.00%
Prefer not to say	5	20.00%
Not Answered	0	0.00%